
NOOSA MINING AND INVESTMENT CONFERENCE



JULY 2022





DISCLAIMER

This investor presentation has been prepared by Mitchell Services Limited ("the Company"). Information in this presentation is of a general nature only and should be read in conjunction with the Company's other periodic and continuous disclosure announcements to the ASX, which are available at: www.asx.com.au.

This presentation contains statements, opinions, projections, forecasts and other material ("forward-looking statements") with respect to the financial condition, business operations and competitive landscape of the Company and certain plans for its future management. The words anticipate, believe, expect, project, forecast, estimate, likely, intend, should, could, may, target, plan and other similar expressions are intended to identify forward-looking statements. Such forward-looking statements are not guarantees of future performance and include known and unknown risks, uncertainties, assumptions and other important factors which are beyond the Company's control and may cause actual results to differ from those expressed or implied in such statements. Any forward-looking statements contained in this document are qualified by this cautionary statement. The past performance of the Company is not a guarantee of future performance. None of the Company, or its officers, employees, agents or any other person named in this presentation makes any representation, assurance or guarantee as to the accuracy or likelihood of fulfilment of any forward-looking statements or any of the outcomes upon which they are based.

The information contained in this presentation does not take into account the investment objectives, financial situation or particular needs of any recipient and is not financial product advice. Before making an investment decision, investors should consider their own needs and situation and, if necessary, seek independent professional advice.

Mitchell Services Limited's financial statements comply with International Financial Reporting Standards (IFRS). This presentation may include certain non-IFRS performance measures including EBITDA, EBIT, Gearing ratio, Gross Debt, Net Debt and Return on Invested Capital (ROIC). These measures are used internally by management to assess the performance of the business. Non-IFRS measures have not been subject to audit or review and should not be considered as an alternative to an IFRS measure of profitability, financial performance or liquidity.

To the maximum extent permitted by law, the Company and its directors and advisers of both give no warranty, representation or guarantee as to the accuracy, completeness or reliability of the information contained in this presentation. Further, none of the Company, it officers, agents or employees of accepts, to the extent permitted by law, any liability for any loss, claim, damages, costs or expenses arising from the use of this presentation or its contents or otherwise arising out of, or in connection with it. Any recipient of this presentation should independently satisfy themselves as to the accuracy of all information contained herein.



AGENDA

1.	Market profile
2.	Fast facts
3.	Overview
4.	Revenue and earnings growth into FY23
5.	MSV is returning funds to shareholders
6.	Debt profile
7.	Strong cash generation in FY23
8.	Why invest in Mitchell services?
9.	Summary

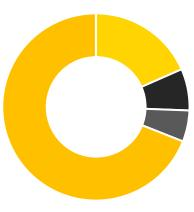


MARKET PROFILE

ASX INFORMATION

ASX Stock Symbol	MSV
Shares Issued	225,401,769
Share Price (at 12/07/2022)	A\$0.375
Market Capitalisation	A\$84.53m

SHAREHOLDERS



- 18.4% Mitchell Group
- 7.2% Dream Challenge Pty Ltd
- 5.4% Washington H Soul Pattinson
- 69% Other

BOARD OF DIRECTORS



Nathan Mitchell	Executive Chairman		
Scott Tumbridge	Executive Director		
Peter Miller	Non-Executive Director		
Robert Douglas	Non-Executive Director		
Neal O'Connor	Non-Executive Director		
Peter Hudson	Non-Executive Director		

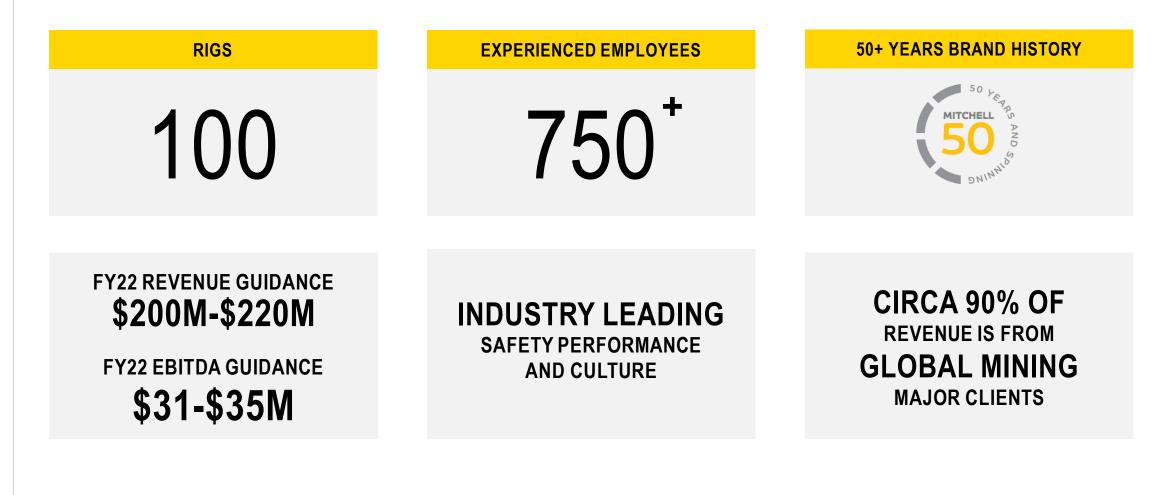
EXECUTIVE MANAGEMENT TEAM



Andrew Elf	Chief Executive Officer
Greg Switala	CFO & Company Secretary



FAST FACTS – BUSINESS UPDATE





OVERVIEW

- High commodity prices driving increasing demand for drilling services from explorers through to multi-nation resource companies.
- Supply constraints on rigs is supporting increased utilisation, pricing and contract terms
- Company' organic growth strategy of pre-ordering new drilling rigs and upgrading technology ahead of current supply constraints and growing customer demand positions the company strongly
- High quality revenue streams and strong organic growth positions the Company to deliver strong shareholder returns through a focused capital management strategy
 - o 90% of revenue is from global mining majors
 - Revenue is split 50% surface drilling 50% underground drilling
 - o Gold represents circa 60% of revenue
 - 80% of revenue is from production, development and resource definition drilling



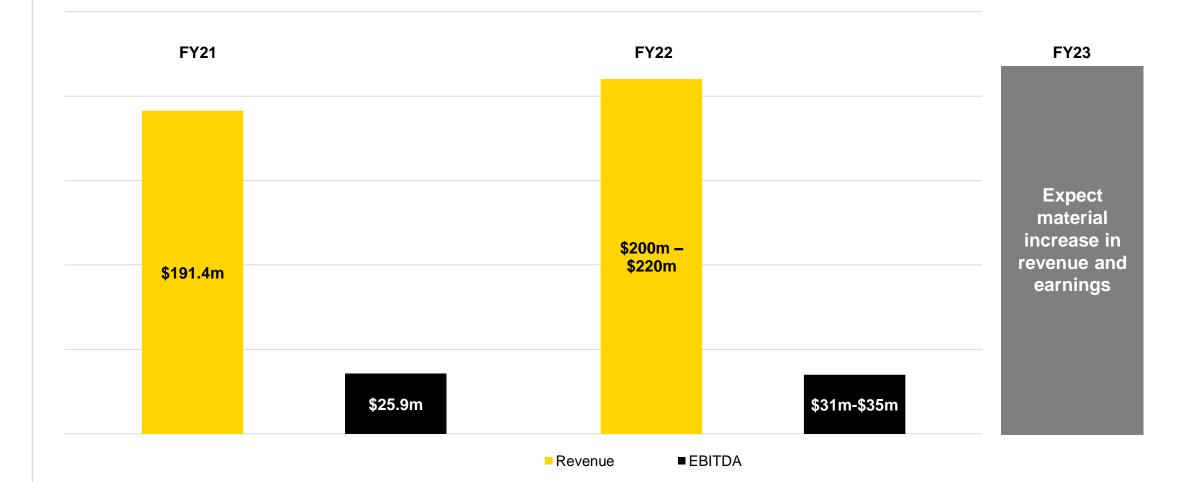




* Logos of current and previous global mining major clients



REVENUE AND EARNINGS GROWTH INTO FY23





MSV IS RETURNING FUNDS TO SHAREHOLDERS

A disciplined approach to capital management. Over the next two years MSV will significantly reduce the company's debt profile while paying strong dividends and buying back shares

BUY-BACK

Where appropriate, funds from rig sales (if any) will be utilised to buy-back shares

- Sale of 2 drill rigs bought for circa \$400k and just sold for \$2.5m will contribute toward the buy back
 - These were older rigs and the sale negated the need to spend \$1.8m on rebuilds
- Buyback has been initiated and shares are being bought back daily

DIVIDENDS

Dividends to be paid from earnings

- Formal dividend policy from 1 July 2022
- Up to 75% of the company's reported post tax profits will be paid to shareholders in the form of a dividend
- An interim dividend is intended to be declared with the company's half year results (expected February 2023)
- A final dividend is intended to be declared at the company's full year results (expected August 2023)



DEBT PROFILE

- Capital expenditure in FY23 to be limited where it makes sense to do so and will be cash funded
- Gross debt will reduce materially in FY23 to approximately \$27m (a reduction of ~36% year on year)
- Large portion of recent capital investment at fixed interest rates pre interest rate rises
- NAB is Mitchell Services house banker

With strong cashflow generation MSV has a target net debt level of \$15m by the end of FY24

	Balance 30/06/22	Estimated Bala 30/06/23	nce Average cost of debt	Fixed or variable interest rate
Equipment finance	\$35.2m	\$22.6m	4.9% pa	Fixed
Corporate Term Debt	\$7.7m	\$4.5m	4.3% pa	Variable*
Total	\$42.9m	\$27.1m	4.8% pa	Fixed/Variable



STRONG CASH GENERATION IN FY23

A portion of free cashflows will be used to reduce leverage and the company has no present intention to raise equity to reduce leverage or for any other reason








WHY INVEST IN MITCHELL SERVICES?

- World class rig fleet
- Strong client base
- Revenue and earnings will grow materially year on year into FY23
- Focused capital management strategy over the next 2 years delivering:
 - Significant reduction in net debt to \$15m by the end of FY24
 - Expected cash flow to deliver strong dividends
 - Share buy-backs
- Equity price is low versus net tangible assets.
- Equity price is low versus traditional multiples

Targeting material shareholder returns via dividends and buybacks over the next two years





SUMMARY

- Mitchell Services expects to generate full year FY22 revenue and EBITDA of \$200m-\$220m and \$31m-\$35m respectively
- FY23 is expected to drive a material year on year increase in earnings
- Quality brand with long history and high quality revenue streams
- Strong cash flow generation
- Targeting material shareholder returns over the next two years
- Buy back has been initiated
- Interim and full year dividends moving forward
- Compelling investment opportunity

